OCEANIS 40.1 E-BOOK



Key Points



Provisional Specifications (*boat in process of certification)

	Provisional Specifications (
GENERAL SPECIFICATIONS*	
• L.O.A	12,87 m / 42'3"
Hull length	11,99 m / 39'4"
• L.W.L.	11,70 m / 38'5"
• Beam	4,18 m / 13'9"
Standard draft (Cast iron)	2,17 m / 7'1"
Deep ballast weight	2 007 kg / 4,423 lbs
Shallow draft (Cast iron)	1,68 m / 5'6"
Shallow ballast weight	2 237 kg / 4,930 lbs
Performance draft (Cast iron)	2,27 m / 7'5"
Ballast weight performance	2 004 kg / 4,417 lbs
Air draft (without antenna)	18,33 m / 60'2"
Air draft (Performance mast)	18,78 m / 61'7"
Light displacement	8 180 kg / 18,290 lbs
Fuel capacity (standard)	195 L / 52 US Gal
Fresh water capacity (standard)	235 L / 62 US Gal
Fresh water capacity (Option)	330 L / 87 US Gal
• Engine power :	
- Shaft Line	45 CV CR / 45 HP CR
EC CERTIFICATION *	
Category A	10 personnes
Category B	10 personnes
Category C	10 personnes

NAVAL ARCHITECT / DESIGNERS	. \
Naval Architect:	Marc Lombard
• Interior Design:	Nauta Design
SAILS DIMENSIONS	
 Furling mainsail (standard) 	42,40 m² / 456 sq/f
Self-tacking jib (standard)	27,40 m² / 295 sq/ft
Classic mainsail	42,40 m ² / 456 sq/f
• Furling genoa (105 %)	34,30 m² / 369 sq/ft
• Code 0	61,10 m² / 658 sq/ft
1	15,13 m / 49'8"
•J	4,77 m / 15'8"
P furling mast	14,69 m / 48'2"
• P Classic mast	14,83 m / 48'8"
• E	5,08 m / 16'8"
PERFORMANCE (Extended classic n	nast + 0,45 m / 1'6")
Classic mainsail	43 m² / 462 sq/ft

• Genoa	36,10 m² / 389 sq/ft
•	15,65 m / 51'4"
• J	4,78 m / 15'8"
• P	15,40 m / 50'6"
• E	5,00 m / 16'5"

Following in the wake of the new cruiser generation





Smart

New generation hull: the stepped hull increases the habitable volume

Easy

A standard designed to be as simple as possible: in-mast furling system, self-tacking jib, 2 winches on the roof. Cruising made simple

Comfort large cockpit worthy of a 45' sailing yacht, spacious interior volumes, large berths, natural light and sea view

First Line version, performance mast, deck gear upgrade: to make the most of the hull's potential

A choice of 3 keels to adapt to the sailing grounds or to increase sail stiffness



Oceanis know-how: comfort, space and high-performance hull





Oceanis know-how: comfort, space and high-performance hull:



2 Stainless steel steering wheel (900 mm / 2'11" diameter) -Anthracite leather covering 2 H40.2STA self tailing winches as standard

1 Self-tacking jib track as standard




Hull - Rigging





Oceanis know-how: comfort, space and high-performance hull:



Aft lifting helm seat Trim Level

Outboard engine bracket Option



Engine control. Easy access

Coastal Pack: 7" screen B&G to starboard



Genoa winch + clutches (Rigging Pack)

Coastal Pack: Triton display to port



Cockpit

Halyard bags location. Trim level Opening portholes in aft cabins. Option

Genoa winch (Rigging pack)

Optional 'Luxe' cockpit table. Refrigeration unit available as option.

Large locker






2 Self tailing coachroof winches (H40.2 STA). Standard




Cockpit


















Fore deck













Performance: the First Line Pack

High-end fittings, extended mast, increased sail area.

A configuration to sublimate the great potential of the hull

- Polyester bowsprit with integrated anchoring gear and bobstay (for Code 0 and asymmetric spinnaker)
- Performance Classical aluminium mast, tappered, (Z Diffusion), 2 Aft swept spreaders (+ 0,45m / 1'6")
- Cascading backstay
- Cathedral type Dyform standing rigging
- Flatdeck genoa furler
- Additional jammers: 1 triple jammer on coaming to port and starboard for mainsail sheet, genoa sheet, adjustment of genoa sheet traveller (hauling line) + 1 single jammer on roof for spinnaker halyard/code 0
- Performance running rigging, Dyneema (Mainsail, Genoa, Code 0, Asymmetric spinnaker, Halyards)
- German system (Two-way mainsheet at the helm station)
- Harken pulleys upgrade (in lieu of standard) 12 E60 blocks + 4 E80 blocks
- Genoa sheet tracks on side decks + Genoa sheets
- 2 Genoa sheet manual winches (H46.2 STA)
- Black composite steering wheels
- Performance hull decoration

! Boat delivered without sails. Performance sails as option







Spaces

- A voluminous living space thanks to the stepped hull and the location of the galley towards the bow
- Very balanced height to deck beam
- A fore cabin worthy of a 45' sailing yacht

Comfort

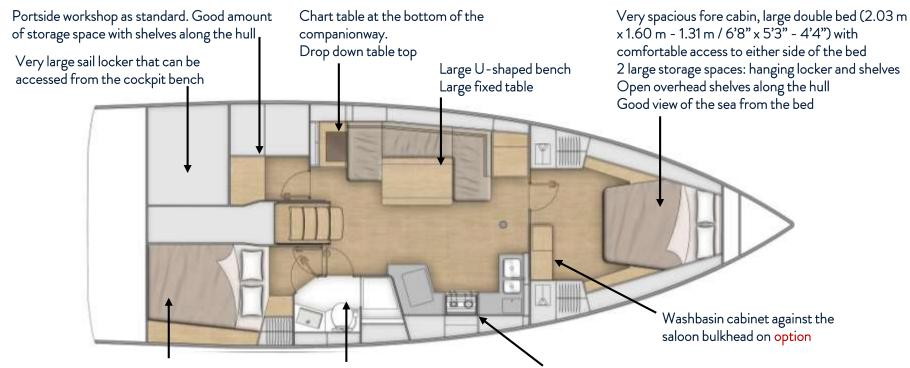
- A long worktop with a good amount of storage space: a galley designed to make life on board easier and cooking meals a pleasure
- Large berths
- Long U-shaped sofa, central seat section removable: excellent seating capacity around the table

Harmony

 Once again, Nauta Design has designed a beautiful boat with lots of natural light, a choice of interior atmospheres and carefully studied ergonomics, making the her a joy to live aboard



Layouts to match all types of uses



Big bed (2.04 m x 1.37 m x 1.21 m / 6'8" x 4'6" x 4'), Hanging locker

Ensuite shower room

Shower room with a spacious shower with a plexiglass door for easier use Manual toilet with rigid 80 L / 21 US Gal tank

Very large C-shaped galley, long worktop, good refrigeration capacity, 190 L icebox with a 10 L freezer. Stainless steel sink with 2 bowls Overhead shelves and 2 base cabinets for storage.



Layouts to match all types of uses

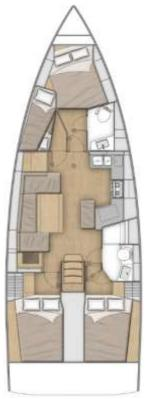
Thanks to the hull's large interior volume two highly optimized versions are available for the requirements of the Charter market. The 2 variants of the bow section do not affect the saloon or galley spaces.



3C2T: a good layout for Yacht Management programmes The owner has a spacious fore cabin with an ensuite shower room

Portside storage with hanging locker and shelves
Large ensuite shower room with shower compartment well protected by a plexiglas door

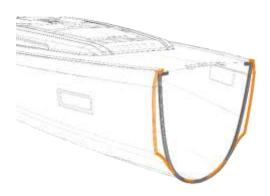
Central queen size bed



4C2T: ideal for charter use.

The interior volume allows a layout with side cabin with bunk beds at the bow.

The main cabin still has plenty of bed space and an ensuite shower room



3C2T

4C2T



















White oak alpi: option

Beige padding upholstery in saloon. Standard

Neo 05 upholstery: standard

Rovere Aleve floors: standard



Storage in the overhead shelves

Double sink with covers matching the worktop (included in trim level)

Base cabinet storage with shelves and cutlery drawer



Closed storage or optional site for microwave

Icebox 190 L including a 10 L freezer. Opening from above + front opening included in trim level



Storage locker in the saloon



Large storage capacity:

1 front door and storage with access from the top at the back of the cabinet





Coaming glazing with pleated blinds as standard





Ambiance



INTERIOR AMBIANCE

Wood & Floor 40.1 Alpi Walnut White oak Rovere Alévé Brown oak (only with white oak alpi)



STANDARD: Walnut alpi + Rovere Alévé floors



OPTION: White oak alpi + Rovere Alévé floors



OPTION: White oak alpi + Laminated Brown Oak floors





INTERIOR AMBIANCE

INTERIOR UPHOLSTERY

		40.1
Interior upholstery	Néo 05	✓
	Marlin Weiss	✓
	Winner Silver 139	✓
Covering on handrails	Anthracite	✓







Néo 05

Marlin Weiss

Winner Silver 139

PADDING UPHOLSTERY

		40.1
Saloon	Beige	✓
Cabines Included in Comfort trim level	Beige	✓
Saloon & Cabins	Macadamia	✓



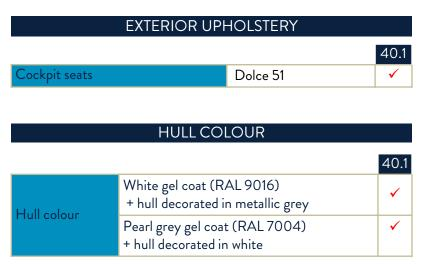


Beige

Macadamia



EXTERIOR AMBIANCE



EXTERIOR PROTECTIONS			
			40.1
Covers « Luxe » C Wheels	« Luxe » Cockpit table	Cadet Grey	✓
	Wheels	Cadet Grey	✓
Lazy Bag	Included in Classic Mast Pack	Natural	✓

COVERS – LAZY BAG		
		40.1
Sprayhood		✓
Bimini	Cadet Grey	✓
Cockpit aft closing		✓







Offered layouts



2C1H+ workshop



3C1H



3C 1H + optional washbasin furniture in forward cabin. Also available with the 2C1T layout



3C 2H



4C 2H

Exterior dimensions

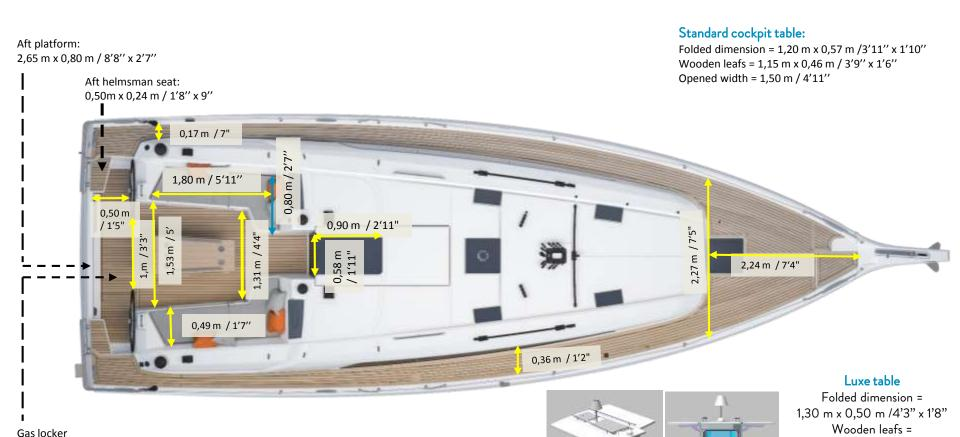
(0,39m x 0,39m / 1'3" x 1'3" - Height: 0,51m / 1'8")



1,10 m x 0,40 m / 3'7" x 1'4"

Opened width = 1,35 m / 4'5"

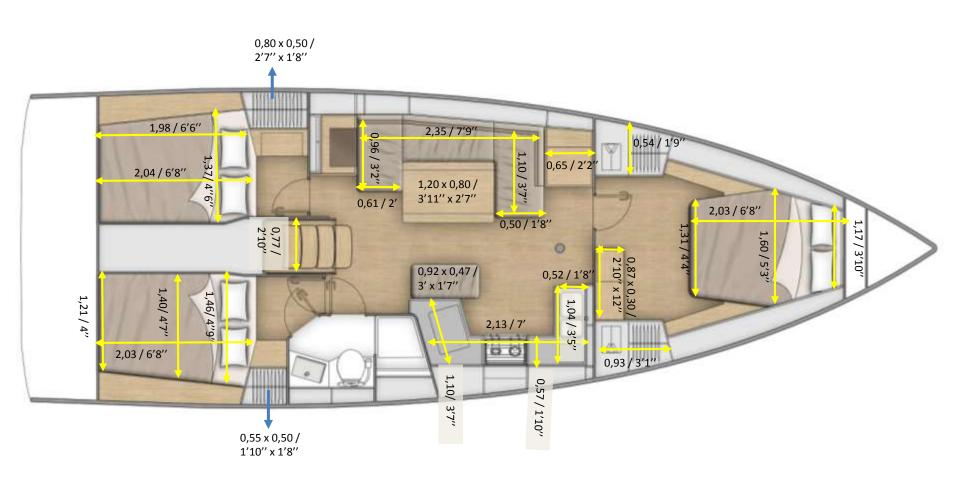
Exterior dimensions



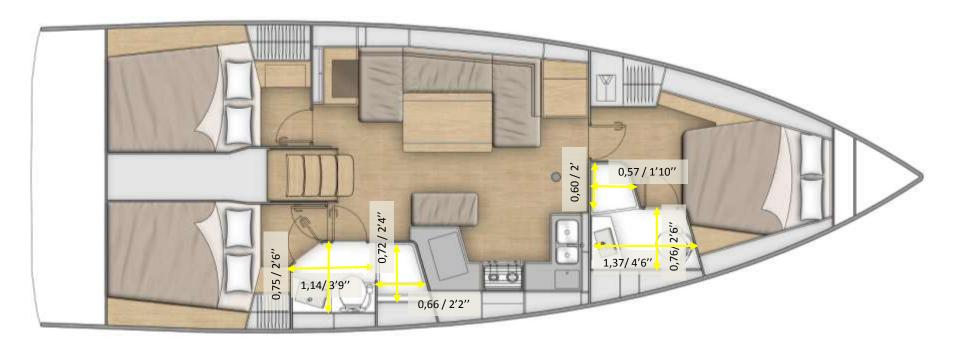
Interior dimensions & headrooms



Interior dimensions



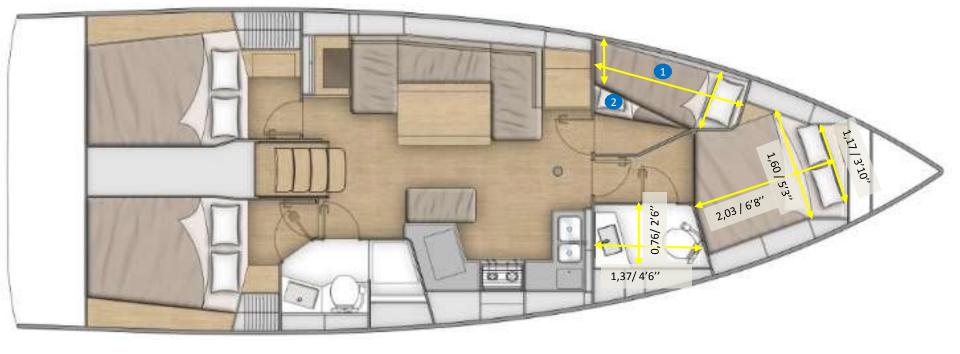
Interior dimensions: head compartments

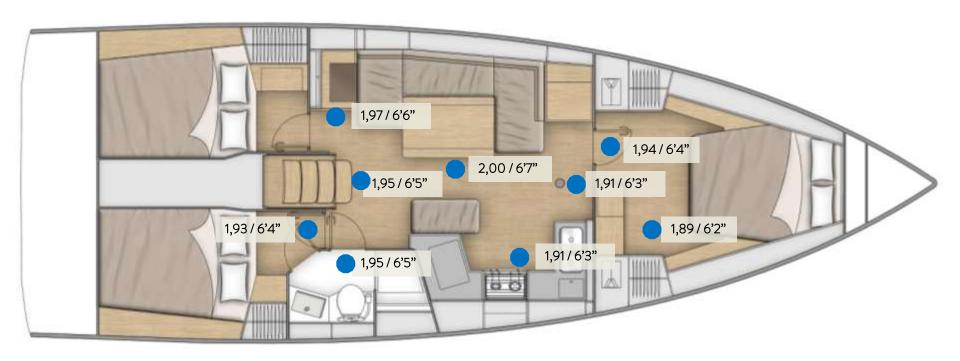




4C2H Interior dimensions

- 1,95 x 0,80 x 0,50 / 6′5′′ x 2′7′′ x 1′8′′
- 2 1,91 x 0,59 x 0,40 / 6'3" x 1'11" x 1'4"







Electricity location



Overhead lights

Spotlights

230V socket (Trim level)

USB socket (standard)

USB socket (Trim level)

LED strip (Standard)

LED strip (Trim level)

Technical equipments location





- 1 Fuel tank 195 L / 52 US Gal standard
- 2 Fresh water tank 195 L / 52 US Gal standard
- 3 Fresh water tank 330 L / 87 US Gal option
- 4 Holding tank 80 L / 21 US Gal standard
- Water heater 40 L / 11 US Gal- standard
- 6 Plumbing board (accumulator tank- water units......)
- 7 Bilge pump

- A Electrical panel
- B 2 000 VA 12 V 230 V Inverter-option
- 2 service batteries AGM (100 Ah), Trim level
- 2 additional 100 Ah service batteries Trim level
- 1 battery charger (60 Ah) Trim level
- 1 AGM engine battery (100 Ah) -- Trim level
- G 6,4 KVA Generator-option

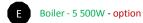
- 12V Electrical panel
- Bow thruster option
- J Sensor option

5 500W Boiler - option



Heating system





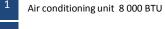






Air conditioning





Air conditioning outlet

